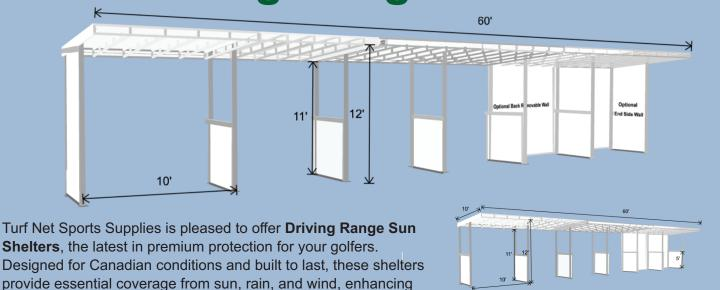
Protect Your Golfers Year-Round with Driving Range Sun Shelters



Key Features:

✓ Durable Aluminum Construction

- Heavy-duty 1" or 1¼" square aluminum tubing for superior strength
- Reinforced design with bolted connections and plated fasteners for long-term durability

√ Weather-Resistant Roof System

- Fire-resistant 18oz PVC fabric (CAN/ULC S109 certified)
- Mold and mildew resistant with a 10-year warranty

player comfort and extending your range's usability.


- Sloped roof for efficient water drainage
- Secure webbing straps, buckles, and integrated D-rings for optional walls

√ Customizable Layouts

- Available in 10', 12', and 15' widths
- Modular design allows units to be connected side by side for any desired length
- Optional back, side, and partition walls available in various colors, mesh, or solid fabric

√ Cantilever Roof for Maximum Clearance

- 12' front leg clearance and 10'6" rear leg clearance
- Sloped roof design for optimal player protection without obstructing swings



√ Flexible Anchoring Options

- Choose from steel stakes or concrete anchors included with every unit
- Engineered base plates for secure installation on any surface

√ Easy Assembly

- Straightforward installation with complete instructions included
- Lightweight aluminum frame makes setup fast and efficient

Perfect for:

- Golf Courses & Driving Ranges
- Indoor Golf Facilities & Academies
- Resorts & Multi-Sport Facilities

Customize as needed. Call for a quote.

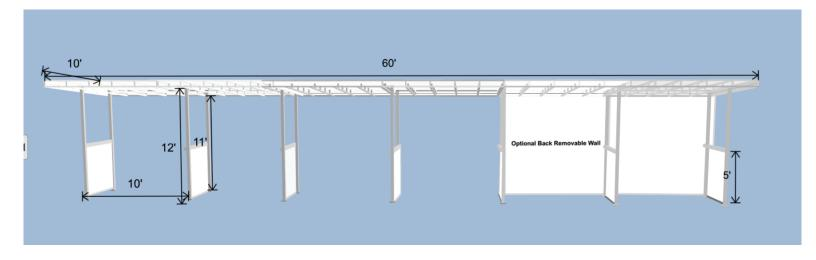


Head Office:

6-2255 Hwy 20, Welland, ON L3B 5N5 1-877-617-8787 • 905-892-8787

tim@turfnetsportssupplies.com www.turfnetsportssupplies.com GTA, Central & Eastern Ontario Roy Holdsworth: 905-252-4082 Western Canada Dean Walker Office:403-238-4135 Cell:403-680-3335

Atlantic Canada Troy Henneberry |902-430-5833 Quebec Jean Marc Tourangeau | 514-233-8113



PRICING

10'x10' building frame and roof cover	\$6125.00
12'x12' building frame and roof cover	\$7644.00
15'x15' building frame and roof cover	\$9858.00

Multiple units will lower the cost by 10 -20%, maybe more per unit.

Optional

•	Back Wall 10' wide x 10' high -white fabric	\$1104.00 each

•	Partition Wall 5' wide x 5' high - white fabric or black, grey,	
	black or white screen	\$630.00 each

•	Back Wall 12' wide x 12' high -white fabric	\$1213.00 each
---	---	----------------

• Partition Wall 5' wide x 5' high - white fabric or black, grey,

•	black or white screen	\$630.00 each
---	-----------------------	---------------

•	Back Wall 15' v	wide x 15' high	-white fabric	\$1383.00 each
---	-----------------	-----------------	---------------	----------------

• Partition Wall 5' wide x 5' high - white fabric or black,

• grey, black or white screen \$630.00 each

Example 10' wide x 60' long frame

(6 sections side by side)
with 6 roof coverings would cost
supply only, assemble on site with set up instructions.

\$36750.00

Call or email specifications for a quote

